

E-Safety





Cyber Bullying


Cyberbullying is the use of new technology, in particular mobile phones and the internet, to deliberately upset someone else.





Online Grooming

Grooming is when someone builds an emotional connection with a child to gain their trust for the purposes of sexual abuse, sexual exploitation or trafficking.






Sexting

'Sexting' describes the use of technology to share sexual and sexually implied content.

This content includes texts, photos of partial nudity and sexual images or video.

This could be shared between partners, peers and strangers.





Location Services

There are many locationbased apps available for mobile devices, making it easier than ever to show your friends and family where you are at any given time.

Do you want everyone to know where you are?







Livestreaming

Livestreaming is becoming a very popular way for people to broadcast themselves on apps such as Instagram Live, Facebook Live, Periscope, Twitch and YouTube Live.

Do you know what you will see?





Gaming Communities

There are so many ways for users to play games online. Many online games are multi-player and you cannot be sure who you are playing with.





Illegal File Sharing

Copyright law applies to downloading, sharing and streaming.

If you make content available to others on a file-sharing network, download from an illegal site, or sell copies without the permission of those who own the copyright, then you could face serious penalties.





E-Safety issues taught in computing and citizenship lessons.

Unit 4 Are you Safe Online?

Lesson 1 Lesson 2 Lesson 3 Success Grid Home Learning What do you think of unit



Lesson 1 Learning Objectives

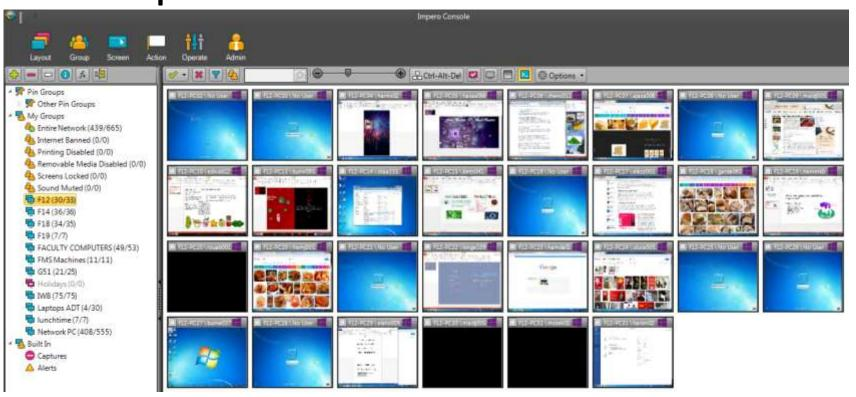
Activity 1

- 1. Take a look at the video (right) so that you are clear about the difference between the Internet and the World Wide Web.
- 2. When you store images "online", Where are the images being stored?
- 3. Find out about HTML (**Hyper Text Markup Language**). Why is it so important?
- 4. The world wide web is a collection of web pages for everyone to see. The pages are all linked by hyperlinks. These hyperlinks help us not just to connect to a website they also help us to connect to other people using social networks and photo sharing websites e.g. Instagram and Facebook. Can you name any more social networks or photo sharing websites?





Impero is used to ensure students are making educational use of online services. Inappropriate use can be acted upon.





The Internet is filtered to prevent access to inappropriate websites.





No mobile phones policy – Students must hand in their mobile phone to the school office when they arrive in school.





What can you do to protect your daughter?

 Have a conversation with your daughter - encourage them to talk to you about their internet use.

 Tell your daughter that she should tell you or a teacher if they see something inappropriate online.

Use a filter e.g. Net nanny to block inappropriate content.



What can you do to protect your daughter?

 Encourage your daughter to think before she posts to a social network.

 Make sure that you and your daughter understand how to manage privacy settings on social networks.

• If your child is being cyber-bullied save all evidence and report this to the school or in the case of more serious issues the police.



What can you do to protect your daughter?

• Set up a family email address that your daughter can use to set up new online accounts.

• Encourage your daughter to use a nickname, rather than her real name, to protect her online identity.

 Make sure that your daughter uses a strong password and changes this for each online account and any devices that she has access to.



More Information

```
http://parentinfo.org/
www.childnet.com
www.childline.org.uk/info-advice/
http://www.bullying.co.uk/cyberbullying/
www.getsafeonline.org
http://www.kidsmart.org.uk/
www.ceop.police.uk/safety-centre/
```